

Husqvarna Zenoah Co.,Ltd.

1-9 Minamidai, Kawagoe, Saitama, Japan Telephone: +81 49 243 1117

Copyright © 2014 Zenoah. All rights reserved. Zenoah and other product and feature marks are trademarks of the Zenoah Division as displayed at www.zenoah.net.



www.zenoah.net





ZENOAH
With you, with nature

DUTDOOR POWER EQUIPMENT





With you, with nature

In Japan, a country with four beautiful and distinct seasons, we at Zenoah have been working hand in hand with our customers, constantly refining our technologies to help them protect our green spaces.

The agriculture, forestry, and landscape gardening professionals who are our customers are at the forefront of efforts to conserve our green landscapes and natural environment. Proud, confident, and hard-working yet humble and often quiet, they perform tasks like tree-thinning in forests to promote future growth and managing natural elements to help our outdoor environments thrive. At Zenoah, we understand these professionals and wish to remain their trusted partner. All our products are designed and built with this wish in mind. We will continue to push forward, supporting our customers by staying behind them, every step of the way.

Nature Protection Robot
Zenoah Warrior



Contents

Our technology

Trimmers/Brushcutters	5
Straight shaft ·····	7
Knapsack ·····	9
Combination trimmer ·····	11
Reciprocator ······	11
Technical information	12
Chainsaws	13
Top-handle saws	15
All-round saws	16
Compact professional saws	17
Robust saws	17
Pole saws ·····	17
Technical information	18
Blowers	19
Handheld blowers	21
Dackpack Diowers	21 22
Technical information	22
Hedge trimmers	23
Single sided hedge trimmers	25
Double sided hedge trimmers	25
Short reach trimmers	26
Long reach trimmers	26
Technical information	27
Engine drills	28
Earth augers	28
Dusters/Misters	29
Power sprayers	29
Chipper shredders	30
Flail mowers	30
Accessories	31
Accessories	ار

Zenoah conducts continuous product development and reserves the right to change designs, specifications and equipment levels without prior notification. All products with moving parts can be dangerous if used improperly. Therefore, always react the instructions carefully. Equipment and performance can vary from market to market. Ask you dealer about available equipment and performance in your market. All technical data was current at time of printing. However such data is subject to change due to product development. We cannot accent responsibility for printing errors



Leading in Environmentally Adapted Technology

Zenoah, a manufacturer of outdoor power equipment, has a great interest and responsibility in developing the environmentally adopted products to protect our environment. We pursue economic efficiency for the users while also protecting the environment, we try to bring the environmentally-compatible products to achieve the "Ecology" and "Economy" in the same time.

Our sincere attitude for the environment has successfully developed the Strato-Charged® engine, which passed the world's first California Air Resources Board (CARB) the secondary emission control without a catalyst. We continuously have developed innovative technology into our quality products.



Strato-Charged engine

The Strato-Charged® engine passed the world's first California Air Resources Board (CARB) the secondary emission control without a catalyst.

Special features of the Strato-Charged® engine

- Produces low emissions that meet regulations without the need for a heated, heavy catalytic converter
- $\bullet \ \text{Requires no valve adjustments, oil changes or daily oil reservoir level checks}$
- Generates 15 to 20% more horsepower than a typical 4-stroke or 4-stroke hybrid engine of the same engine displacement size

High-performance Strato-Charged® engine

Zenoah' s Strato-Charged® 2-stroke engines operate at maximum efficiency with just three moving parts. By comparison, 4-stroke or 4-stroke hybrid engines contain as many as 30 moving parts. Zenoah Strato-Charged® 2-stroke engines are 20 to 25% lighter per same engine size as compared to 4-strokes or 4-stroke hybrids, resulting in much less operator fatigue. Engines with a high power to weight ratio and a high-power output per engine cc size are classified as high-performance engines, and these are the only type of engines made by Zenoah.

Special features of the Strato-Charged engine

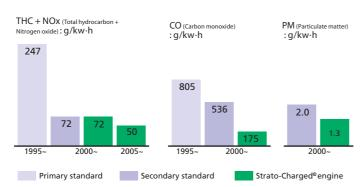


Operation without a catalyst

To protect the environment, ZENOAH does not use catalysts that generate extra heat and sacrifice engine performance.

The Strato-Charged® engine conforms easily to strict California State emissions standards

For hand-caried engines with a displacement of less than 50 cc



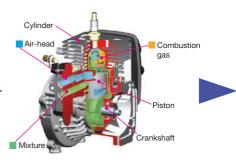


Operating principle of the Strato-Charged® engine

Top dead center Spark plug Scavenging port

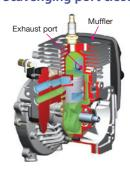
As the piston proceeds through the upstroke of the intake stroke, the crankcase vacuum sucks the lead air in through the scavenging port via the groove on the piston skirt.

Bottom dead center



As the piston begins its down stroke after top dead center, a scavenging port starts to open and lead air in the scavenging port moves into the cylinder earlier then the air-fuel mixture

Scavenging port closes



As the piston begins its to upstroke after bottom dead center, burnt gas in the cylinder is pushed out through the exhaust port by lead air. Therefore, almost no air-fuel mixture is emitted.





Easy to start

"Super e-START" reduces recoil pulling force and makes it smoother in pulling operation.





Light weight

The ZENOAH engine starts easily, and accelerates quickly. Engine weight is lighter, in comparison of its performance level.



Tough

Features a heat-treated, tough gearcase with a seal to stop the grease leakage. With a shape specially designed to prevent catching on grass, grease can be also supplied very easily thanks to the bolt opposite to the grease nipple.



Powerful

The strato-charged® engine produces the optimal power to work effectively. It also meets the emission standards for less emission.





Low vibration

Anti-vibration spring damper absorbs vibration and amplitude. It reduces the vibration transmitted to the users.



Durability

Wrap-around stand, antidust net, and pro-grade paper air cleaner hold up in heavy use.



Features shown are available on applicable models.

Dry weight

Handle Carburetor

Fuel tank

Pipe length

Standard cutter

Strato-charged engine Low vibration







5.1

Loop

Diaphragm

0.75

1500

4" Nylon

Displacement 25.4cm³

Power 0.8kW(1.1Hp)

Dry weight 5.1kg



7.1

Loop

Diaphragm

0.74

1500

4" Nylon

7.1

Dual

Float

0.80

1440

10"-8T blade

	Dry weight 7.1kg	Dry weight 7.1kg				
	Light	•	Light	J		
Straight shaft						
Model	BC2611LE	BC2611WE	BC3501LE	BC3401FV		
Engine model	G26LS	G26LS	G35L	G35L		
Displacement cm ³	25.4	25.4	33.6	33.6		
Power kW (Hp)	0.8(1.1)	0.8(1.1)	1.2(1.6)	1.1(1.5)		

5.3

Dual

Diaphragm

0.75

1500

4" Nylon

For tough, heavy-duty High power but comfortable use by swivel shaft. Perfect for professional use. Float type carburetor. cutting jobs. **BC4501WE BC4500DW BC4301FW** Displacement 41.5cm³ Displacement 41.5cm³ Displacement 41.5cm³ Power 1.5kW(2.0Hp) Power 1.5kW(2.0Hp) Power 1.5kW(2.0Hp) Dry weight 7.8kg Dry weight 8.0kg Dry weight 7.4kg





Displacement 41.5cm³ Power 1.5kW(2.0Hp) Dry weight 7.8kg



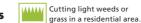
Displacement 50.6cm³ Power 2.3kW(3.1Hp) Dry weight 9.2kg

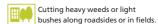


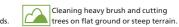
Mode	Model BC4501WE BC4500DW		BC4301FW	BC4350DW	BC4350FW	BCZ5050DW	
Engine model		G45L	G45L	G45L	G45L	G45L	GZ50N
Displacement	cm ³	41.5	41.5	41.5	41.5	41.5	50.5
Power	kW (Hp)	1.5(2.0)	1.5(2.0)	1.5(2.0)	1.5(2.0)	1.5(2.0)	2.3(3.1)
Dry weight	kg	7.8	8.0	7.4	7.6	7.8	9.2
Handle		Dual	Dual	Dual	Dual	Dual	Dual
Carburetor		Diaphragm	Diaphragm	Float	Diaphragm	Float	Diaphragm
Fuel tank	lit	0.94	0.94	0.80	0.94	0.80	0.80
Pipe length	mm	1500	1500	1440	1500	1500	1500
Standard cutte	er	4" Nylon	4" Nylon	4" Nylon	4" Nylon / 10"-3T blade	12"-2T blade	4" Nylon / 10"-80T blade
Strato-charged	d engine	-	-	-	-	-	•


Trimmers / Brushcutters

Application marks









Knapsack

KURU-KURU CUTTER

These newly-developed technologies give the KURU-KURU CUTTER the best operability around!







Newly designed swivel joint and innovative mounting system



Newly designed swivel joint Both left-handed and right-

handed users can operate the machine comfortably.




spring





G-START Easy to start "Super e-START" reduces recoil pulling force and makes it smoother in pulling operation.



Attachments for the KURU-KURU CUTTER makes changing cutting devices easy!









Shaft-joint type





superior usability. **BK3420FL**

Displacement **33.6**cm³ Power 1.1kW(1.5Hp) Dry weight 8.4kg

Super START



Clears heavy brush and cuts trees

on flat ground or steep terrain **BKZ5010DL** (€

Displacement 50.6cm³ Power 2.3kW(3.1Hp) Dry weight 12.0kg











Line head & blade

Ergonomic back pad and cushion strap

Knapsack

	_														
Mod	ما	BKZ305L		ВК3	K3402 BK4302		BK3420FL	BK3410FL-S	BK4310FL-S	BK4310FL	BKZ5010DL				
IVIOU	ei	DKZ3U3L	FL	FL-EZ	FLJ	FLJ-EZ	FL	FL-EZ	FLJ	FLJ-EZ	DK342UFL	BK3410FL-3	BR43 IUFL-3	DK43 TUFL	BKZ3010DL
Engine model		GZ30N		G3	4L		G43L				G35L	G35L	G43L	G43L	GZ50N
Displacement	cm ³	29.5		33	3.6			41	.5		33.6	33.6	41.5	41.5	50.6
Power	kW (Hp)	1.0(1.4)		1.1(1.5)			1.5(2.0)		1.1(1.5)	1.1(1.5)	1.5 (2.0)	1.5 (2.0)	2.3 (3.1)
Dry weight	kg	8.2	9.0	9.2	9.2	9.4	9.1	9.4	9.3	9.6	8.4	8.5	8.7	9.0	12.0
Handle		Loop		Lo	ор			Lo	ор		Loop	Loop	Loop	Loop	Loop
Carburetor		Diaphragm		Flo	oat			Flo	at		Float	Float	Float	Float	Diaphragm(Cubic)
Fuel tank	lit	1.1		1.	.3			1.	.3		1.3	1.3	1.3	1.3	1.0
Pipe length	mm	1380	15	500	750	+ 750	15	500	750	+ 750	1380	1400	1400	1500	1500
Standard cutte	er	10" Tip Saw	12"-2T blade		12"-2T blade			12"-2T blade		10" Tip Saw	12"-2T blade	12"-2T blade	12"-2T blade	4"Nylon / 10"-3T blade	
Super e-start		•	-		-		-		-	•	•	-	-	-	•
Strato-charged	d engine	•			-						-	-	-	-	•
Low vibration		•			-			-			-	-	-	-	-
Kuru-kuru cut	ter				. —				. —		_	_	_	_	_

Trimmers / Brushcutters

Combination trimmer

Presenting a combination trimmer with split-boom attachments! ZENOAH's combination trimmer is composed of the power unit "EX2600PH" and 4 attachments. It handles a variety of greenery jobs, and its disassembling design allows it to be easily stored or transported in the boot of a car.

Split-boom attachments



BC-EX3 Nylon head 4". 2 line.





PS-EX Pruner attachn Bar : OREGON Double Guard 10" Chain: 25AP-58E







Easily attach and detach the

EX2600PH Displacement 25.4cm3

Power 0.8kW(1.1Hp)

(omi	nınatıon	trimmer
COIIII	omacion	G III III CI

Mode	el	EX2600PH(Engine)
Engine model		G26LS
Displacement	cm ³	25.4
Power	kW (Hp)	0.8 (1.1)
Carburetor		Diaphragm
Fuel tank	lit	0.75
		Non compliant Compliant

Reciprocator

Long-selling reciprocator. (Dual handle is also available)

SGCZ231ST-I

Displacement 22.5cm³ Power 0.6kW(0.8Hp) Dry weight 6.3kg

Recipiocator	
Model	SGCZ231ST-L NEW!
Engine model	GZ22S
Displacement cm ³	22.5
Power kW (Hp)	0.6 (0.8)
Dry weight kg	5.8
Handle	Loop
Carburetor	Rotary Valve
Fuel tank lit	0.5
Standard cutter	9"-20T Reciprocating blade

Liberation from debris and kickback

With conventional trimmers, be prepared for at least two critical drawbacks: debris scattered about by the rotary cutter, and machine kickback when striking stones, trees or other fixed objects. Enter the reciprocator, a powerful new trimmer engineered to eliminate these nagging concerns. Ideal for yard and garden use, the reciprocator is also unsurpassed for trimming around fences, walls, trees, flower beds, golf courses, rivers or ponds.







Application marks

Cutting light weeds or grass in a residential area. Cutting heavy weeds or light bushes along roadsides or in fields.

Cleaning heavy brush and cutting trees on flat ground or steep terrain.

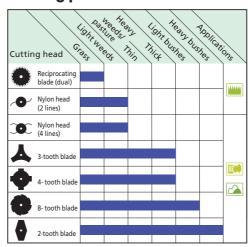
Trimming branches of trees and hedges

Trimmer & Brushcutter Accessories

Trimmer/Bru	ıshcutt	ter cutt	ting hea	ads						Standard	Option *	Installable w	vith M8 Shaft
	PT104Plus	PT104-12	Auto Cutter J	Tap Head L-12	2-Tooth	2-Tooth	3-Tooth	4-Tooth	4-Tooth	8-Tooth	8-Tooth	80-Tooth	40P
Product	Tap & Go	Tap & Go	Tap & Go	Tap & Go	Blade	Blade	Blade	Blade	Blade	Blade	Blade	Blade	Tip Saw
	4"	4"	6"	6"	12"	12"	10"	9"	10"	9"	10"	10"	10"
Part No.	848BU36902	848JT56903	604199005	848JTA6900	618915111	579642601	8488Z23011	629814244	629814344	629815244	629815344	585363201	584264401
Cord Size / Blade thickness	ø2.4x6m	ø2.4x6m	ø2.4×14m	ø3.0×3m	1.6mm	1.6mm	1.8mm	1.4mm	1.4mm	1.4mm	1.4mm	1.4mm	1.25mm
				•				4		6			
BC2611	•						0	0		0			
BC3501/4501	•		0		0		0		0		0	0	0
BC3401	0		0		0		0		0		•	0	0
BC4301	•		0		0		0		0		0	0	0
BC4500/4501	•		0		0		0		0		0	0	
BC4350DW	•		0		0		•		0		0	0	0
BC4350FW	0		0		•		0		0		0	0	0
BCZ5050		•		0	0		0		0		0	•	
BKZ305					0		0		0		0	0	•
BK3410/4310	0*		0		•		0		0		0	0	0
BK3402/4302						•	0		0		0	0	0
BK3420					0		0		0		0	0	•
BKZ5010		•		0	0		•		0		0	0	0

Option Mounting Shaft for Tap Head M7:6041-99240, M8:6041-99220, M10:6041-99230

Cutting head applications/ Working places





Prevent scattering of grass, stone or dust to the environment by the large-size net.

Guard Net Pro

584294601 Height: 200cm Width: 200cm Weight: 2.5kg Reticulation: 0.7mm Protect a worker from stain or flying objects during work

Apron Pro

584294701 Height: 118cm (seat part: 40) Width: 75cm Weight: 270g Reticulation: 0.7

Protect shin from flying objects during

Leg Guard Pro

584294801

Height: 30cm Width: 14cm Weight: 448g







Light weight

This doesn't just apply to the world's lightest model G2000T. Every chainsaw in the ZENOAH lineup is designed based upon our accumulated knowhow to be light, compact and powerful.





Powerful

The strato-charged® engine produces the optimal power to work effectively. It also meets the emission standards for less emission.





Dust-free air intake

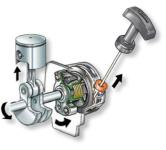
It separates out dust using a centrifugal method and intakes only clean air. The original "dust-free" feature keeps air clean and needs maintenance far less frequently.





Easy to start

Thanks to the damper spring installed in our Super e-START, it reduces recoil pulling force and achieves smoother pulling operation. The Super e-START requires only 1/3 of the normal recoil pulling force and 1/2 of the normal recoil pulling speed.





Convenient and safe

It increases the safety and stability when you work on a tree by using this "One Push Start" function.



Features shown are available on applicable models.

Chainsaws

Top-handle saws

Zenoah's top-handle saws are very easy to handle in its well balanced body. The light weight and compact design gives perfect operability for the tree care users.



Compact and powerful. The world's lightest. **G2050T** Displacement 18.3cm³ Power 0.7kW (1.0 Hp) Dry weight 2.2kg 20cm SP(8") / CV(8") 25AP G2050T SP G2050T CV Light





Compact and powerful Lightest in the class.

G2500T

Displacement 25.4cm³ Power 1.0kW (1.3 Hp)CE 0.9kW (1.2 Hp)OPS Dry weight 2.9kg CE 3.1kg OPS 25cm SP(10") / CV(10")

91PX G2500T CE / SP



G2500T OPS / CV















Light

It increases the safety and tree by using this"One Push Start" function.



Convenient and safe stability when you work on a

Top-handle saws

Model		COOFOT NEW	G2001T		G25	500T		CZOFOOT	
Model		G2050T NEW!	G20011	CE	CE(Carving)	OPS	OPS(Carving)	GZ3500T	
Displacement	cm ³	18.3	18.3		25	5.4		35.2	
Power	kW (Hp)	0.7 (1.0)	0.6 (0.9)	1.0	(1.3)	0.9	(1.2)	1.5 (2.0)	
Fuel tank	lit	0.17	0.17		0	23		0.25	
Oil tank	lit	0.16	0.16		0.	16		0.17	
Chain brake syste	em	Manual	Auto		Αι	ıto		Auto	
Sprocket type		Spur	Spur		Spur				
Saw chain type ((code)	Saw chain type (Oregon 25AP		25AP	91PX	25AP	91PX	25AP	91PX	
Chain tensioner		Side	Side		Si	de		Side	
Primary pump		•	•					•	
Compatible bar t	type	SP / Carving	Sprocket	Sprocket	Carving	Sprocket	Carving	Sprocket	
Bar size	in (cm)	8 (20)	8 (20)		10	(25)		12 (30) / 14 (35)	
Dry weight	kg	2.2	2.3	2	.9	3	.1	3.3	
Dust free		•	•	-	-	-	-	-	
Strato-charged e	ngine	-	-			-	-	•	
Super e-start		(e-start)	(e-start)			•	•	•	
OPS		-	-	-	-	•	•	-	

All-round saws

All-round chainsaws are designed for farmers and other occasional users who work less regularly but need optimum performance and better operability in its machine.

G3300 Displacement **31.8**cm³ Power 1.3kW (1.8 Hp) Dry weight 3.5kg



Displacement 37.2cm³ Power 1.7kW (2.3 Hp) Dry weight 4.2kg 40cm SP(16")

91PX G3800 CE / SP 95VPX G3800/SP



Light weight, high

G4100

Displacement 40.1cm³ Power 2.0kW (2.7 Hp) Dry weight 4.2kg

40cm SP(16") 95VPX G4100/SP

GZ4300

Dry weight 4.4kg

21BPX GZ4300/SP

40cm SP(16")

Displacement 43.1cm³

Power 2.2kW (3.0 Hp)





35cm SP(14") / 40cm SP(16") 91VXL G3300 / SP G-START

Lightest Among Long-Handle Saws

High Quality but Economy Model for Every Use (equipped with priming pump)

G3802

Displacement 37.2cm³ Power 1.6kW (2.2 Hp) Dry weight 4.2kg 40cm SP(16") 95VPX G3802/SP

G3802/SP START



Light weight, high performance model

G4101

Displacement 40.1cm³ Power 2.0kW (2.7 Hp) Dry weight 4.2kg

40cm SP(16") 95VPX G4101/SP

3



GZ4500

Displacement 44.0 cm³ Power 2.0kW (2.7 Hp) Dry weight 4.3kg

40cm SP(16")

95VPX GZ4500 CE / SP





Al	l-round	saws	5

Low-emission and High mileage Compact professional model

All I dulla	Juv	.								
Model		63300	G38	300	G3	802	C4100	C4404	674300	674500
iviodei		G3300	G3800CE	G3800EZ	G3802	G3802EZ	G4100	G4101	GZ4300	GZ4500
Displacement	cm ³	31.8	37	.2	3	7.2	40.1	40.1	43.1	44.0
Power k	W (Hp)	1.3 (1.8)	1.7 (2.3)	1.6	(2.2)	2.0 (2.7)	2.0 (2.7)	2.2 (3.0)	2.0 (2.7)
Fuel tank	lit	0.27	0.3	31	0	.31	0.31	0.31	0.42	0.31
Oil tank	lit	0.20	0.2	21	0	.21	0.21	0.21	0.27	0.21
Chain brake system		Manual	Auto	-	Auto		Manual	Auto	Auto	Auto
Sprocket type		Spur	Spi	ur	Spur		Spur	Spur	Rim	Spur
Saw chain type (Oregon	code)	91VXL	91PX	95VPX	95	VPX	95VPX	95VPX	21BPX	95VPX
Chain tensioner		Side	Fro	nt	Front		Front	Front	Side	Side
Primary pump		•	-			-	-	-	•	-
Compatible bar type	9	Sprocket	Spro	cket	Spr	ocket	Sprocket	Sprocket	Sprocket	Sprocket
Bar size in	(cm)	14 (35) / 16 (40)	16 (40)	16	(40)	16 (40)	16 (40)	16 (40)	16 (40)
Dry weight	kg	3.5	4.	2	4	4.2		4.2	4.4	4.3
Dust free		•			•		•	•	•	-
Strato-charged engi	ne	-	-		-		-	-	•	•
Super e-start		•	-	•	-	•	-	-	•	-

Non compliant Compliant

Chainsaws

Compact professional saws

Zenoah's compact professional saws are designed for forest professionals, exacting demands of high performance, productivity and durability.

Super slim, compact body with professional grade

G4501

Displacement 45.0cm³ Power 2.1kW (2.9 Hp) Dry weight 5.0kg 45cm SP(18")





Compact professional saws								
Model			G4501					
Displacement		cm ³	45.0					
Power	k۷	V (Hp)	2.1 (2.9)					
Fuel tank		lit	0.55					
Oil tank		lit	0.26					
Chain brake syste	em		Auto					
Sprocket type			Rim					
Saw chain type (Oreg	gon c	ode)	21BPX					
Chain tensioner			Side					
Primary pump			-					
Compatible bar	type		Sprocket					
Bar size	in	(cm)	18 (45)					
Dry weight		kg	5.0					
Dust free			•					

Robust saws

Zenoah's robust and bigger chainsaws are designed to endure the tough conditions and severe environments. These saws deliver more power and extra durability, as well as the quick maintenance feature within the machine.







Da	hust saws
KO	ousi savvs

NUDUST Savvs				
Mode	el	G5200	G5201	G5201P
Displacement	cm ³	49.3	49.3	49.3
Power	kW (Hp)	2.7(3.7)	2.7 (3.7)	2.6 (3.5)
Fuel tank	lit	0.55	0.55	0.55
Oil tank	lit	0.26	0.26	0.26
Chain brake sys	tem	Auto / Manual	Auto	Auto
Sprocket type		Rim	Rim	Rim
Saw chain type (Ore	egon code)	21BPX	21BPX	21BPX
Chain tensioner		Side	Side	Side
Primary pump		-	-	-
Compatible bar	type	Sprocket	Hard	Hard
Bar size	in (cm)	18 (45)	18 (45)	18 (45)
Dry weight	kg	5.1 / 4.9	5.2	5.2
Duct fron				

Chainsaw Bars & Chains

Model		-	Bar Chain		Sprocket					
viouei	Length in.(mm)	Туре	Part No.	Guage in.	Oregon code	Drive Link	Part No.	Туре	Pitch & Tooth	Part No.
G2000T/G2001T/G2050T	8(200)	SP	298352111	0.050	25AP	52	298152210-50	Spur	1/4 - 8T	848C005112
G20001/G20011/G20301	8(200)	CV	848CB1X021	0.050	ZJAF		298152210-50	Spur		
G2500T	10(250)	SP	247552111	0.050	91PX	40	369992830	Spur	3/8 - 6T	247551110
G25001	, ,	CV	247552121	0.050	25AP	60	362252210-50	Spui	1/4 - 8T	284151110
G3000T	12(300)	SP	848CB22G25	0.050	91PX	45	369992753	Spur	3/8 - 6T	287251111
G30001	14(350)	SP	848CB24G24	0.050	SIFA	52	369992733	Spui	3/0 - 01	20/231111
G3401	14(350)	SP	848CB14G11	0.050	91VXL	52	369992708	Spur	3/8 - 6T	T22205111
GZ3500T	12(300)	SP	848CB12G20	0.050	91PX	45	369992753	Spur	3/8 - 6T	T22205111
G233001	14(350)	SP	848CB24G30	0.030	JIFA	52	369992733	Spui	3/6 - 01	1222051110
G3800(CE)	14(350)	SP	848CB24G24	0.050	91PX	52	369992733	Spur	3/8 - 6T	286051111
G3600(CL)	16(400)	SP	360852113	0.050	SIFA	57	369992752	3pui		
G3800/G3802/GZ4000	16(400)	SP	293952111	0.050	95VPX	66	369992663	Spur	0.325 - 7T	285151111
G4100/GZ4500	16(400)	SP	293952111	0.050	95VPX	66	369992663	Spur	0.325 - 7T	285151111
G4100/G24300	18(450)	SP	848CB48P11			72	369992669	Spui		
G4101	16(400)	SP	293952111	0.050	95VPX	66	369992663	Spur	0.325 - 7T	285151111
GZ4300	16(400)	SP	296652111	0.058	21BPX	66	848CC21B66-50	Rim	0.325 - 7T	335051121
G4200	16(400)	SP	364552114	0.058	21BPX	66	848CC21B66-50	Rim	0.325 - 7T	335051121
G4500/G4501/		SP	364652114							
	18(450)	Н	297452112	0.058	21BPX	72	848CC21B72-50	Rim	0.325 - 7T	335051121
G5000/G5200		H(Light)	587017701							
G5201/G5201P	18(450)	RSP	297652102	0.058	21BPX	72	848CC21B72-50	Rim	0.325 - 7T	335051121
G5201/G5201F	10(450)	H(Light)	587017701	0.056	ZIDFA	/2	040CC21B72-30	KIIII	0.323 - /1	333031121
	16(400)	SP	367052113			60	848CC3LG60-50			
G621/G6200	18(450)	SP	367352114	0.058	73LGX	66	848CC3LG66-50	Rim	3/8 - 7T	336051120
0021/00200	20(500)	SP	367452114	0.058	/SLGX	72	848CC3LG72-50	MIII	3/0 - / 1	330031120
	24(600)	RSP	367952103]		84	369992571			
PSZ-A	10(250)	SP	580814301	0.050	25AP	58	369991680	Spur	1/4 - 8T	574865001

*CV: Carving, H: Hard nose, SP: Sprocket nose, RSP: Replaceable nose



Options



Winter Cover

For running the machine in cold weather or powder snow, a special cover is available, which is mounted on the recoil case. This reduces the intake of cold air and prevents large amounts of snow from being sucked in.

Model	Part No.
G2500 (Except Super e-start)	284198330
GZ4300	580659802
G4501/G5200/G5201/G5201P	288198611



Felt Cleaner

The felt type air filter prevents the reduction of engine performance due to inhalation of dusts. It is suitable for a dusty

Model	Part No.
GZ4300	285098300
G4501/G5200/G5201/G5201P	281198501



Zenoah offers both backpack blowers with a professional capacity and lightweight handheld blowers for home use.



Backpack blowers



Powerful

Zenoah blowers have a high blowing capacity with the high air speed and big volume. The strato-charged® engine produces the optimal power, while we consider the environment.



Easy Maintenance

Zenoah original free-flow net prevents clogging from leaves.



User friendly

Auto-cruse trigger maintains the optimum speed.



Durability

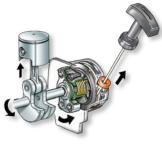
With large and two-stage (double) air filters, it takes less particles and dust which makes longer operating life. (EB7000 / EBZ7500 / EBZ8500)



Super START

Easy to start

"Super e-START" reduces recoil pulling force and makes it smoother in pulling operation.



Handheld blowers

Convenience

Our handheld blowers have an "Assisted handle", which gives you a great comfort.



Features shown are available on applicable models.

Blowers

Handheld blowers



Less Fatigue & High Working Efficiency



S-Figure air pipe makes a straight line of the handle with the pipe and reduces the reaction force.



Easy-Handling with Assist handle

Handheld blowers

Hallullelu blovvels					
Mode		HBZ260 NEW!			
Displacement	cm ³	25.4			
Power	kW (Hp)	0.9 (1.2)			
Air volume	m³/min	13			
Max air velocity	m/sec	73			
Dry weight*	kg	3.7			
Fuel tank	lit	0.45			
Air filter		Dry polyurethane foam			
Standard pipe	mm	ø66			
Super e-start		•			
Strato-charged e	ngine	•			

^{*} Without tube

Backpack blowers



EBZ3000 (€ Displacement 29.5cm³ Power 0.8kW (1.1Hp)

Dry weight 6.1kg







Powerful and larger air volume jet-

EBZ5100

Displacement 50.2cm³ Power 1.6kW (2.2Hp)







High performance! Large air cleaner and large fuel tank.

EBZ7500 Displacement **65.6**cm³ Power 2.8kW (3.6Hp) Dry weight 10.5kg

Most powerful. Low emission, durable and powerful!

EBZ8500

Displacement 75.6cm³ Power 3.3kW (4.4Hp) Dry weight 11.1kg





Backpack blowers

•						
Model		EBZ3000	EBZ5100	EB6200	EBZ7500	EBZ8500
Displacement	cm ³	29.5	50.2	62.0	65.6	75.6
Power	kW (Hp)	0.8 (1.1)	1.6 (2.2)	2.9 (3.9)	2.8 (3.6)	3.3 (4.4)
Air volume	m³/min	10.6	13.8	15	21.8	25.7
Max air velocity	m/sec	59	76.3	83	105.6	92.2
Dry weight*	kg	6.1	9.4	8.6	10.5	11.1
Fuel tank	lit	1.0	2.1	2.0	2.1	2.3
Air filter		Dry polyurethane foam	Half-wet single stage filter	Half-wet polyurethane foam	2-stage freshflow filter system	2-stage freshflow filter system
Standard pipe	mm	ø66	ø66	ø66	ø72	ø84
Super e-start		•	-	-	-	-
Strato-charged e	ngine	•	•	-	•	•

* Without tube

Non complianCompliant





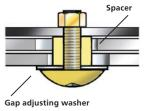
Powerful

The strato-charged® engine produces the optimal power to work effectively. It also meets the emission standards for less emission. (HTZ/CHTZ)



Easy maintenance

Due to gap adjusting washer and spacer, No need to adjust the blade gap.



Less fatigue

Four anti-vibration points drastically reduce fatigue, as well as its noise level.



C-START

Easy to start

"e-START" reduces recoil pulling force and makes it smoother in pulling operation.



Durability

Reinforced gearcase, durable transmission with ball bearings and thicker blades bring more durability under tough conditions.



Hedge Trimmers

Single-sided hedge trimmers





Hen	lae trimmer .	hladac

Product	Upper Blade	Lower Blade	Blade Assy
eHT751S	T452111220	T452111210	848D3D6502
eHT752S	848D3065B0	848D3065A0	848D306501
HTZ7500		040D3003A0	848D3J6501
HTZ1000	848D5065B0	848D5065A0	848D506500

Model	eHT751S	eHT752S	HTZ7500	HTZ1000
Engine model	G20LH	G20LH	GZ23N	GZ23N
Displacement cm ³	21.7	21.7	23.6	23.6
Power kW(Hp)	0.6 (0.8)	0.7 (0.9)	0.8(1.1)	0.8(1.1)
Torque N.m. kgm	0.90 (0.09)	1.1 (0.11)	1.23 (0.13)	1.23 (0.13)
Dry weight kg	4.4	4.7	5.9	6.4
Fuel tank capacity lit	0.4	0.4	0.47	0.47
Blade length mm	670	670	750	1,076
Effective cutting length mm	560	560	630	918
Cutter pitch mm	35	35	35	34
Length mm	20	20	20	20
e-start	•	•	-	-
Strato-charged engine	-	-	•	•

Double-sided hedge trimmers





Hedge trimmer blades

rreage ann	inci biaacs		
Product	Blade (2blade/unit)		Blade Assy
eHT601D	T45401121	0	848D486502
eHT602D	848D3165A0	.0	848D316501
CHTZ6000	040031037	AU .	848D4C6501
CHTZ7500	848D4B65A	40	848D4E6501

Work efficiency

The 180 degrees adjustable handle is very convenient when we cut both vertically and horizontally.



Model	eHT601D	eHT602D	CHTZ6000	CHTZ7500
Engine model	G20LH	G20LH	GZ23N	GZ23N
Displacement cm ³	21.7	21.7	23.6	23.6
Power kW(Hp)	0.6 (0.8)	0.7 (0.9)	0.8(1.1)	0.8(1.1)
Torque N.m. kgm	0.90 (0.09)	0.90 (0.09)	1.23 (0.13)	1.23 (0.13)
Dry weight kg	4.3	4.5	5.8	6.1
Fuel tank capacity lit	0.4	0.4	0.47	0.47
Blade length mm	530	530	600	750
Effective cutting length mm	490	490	560	665
Cutter pitch mm	35	35	35	35
Length mm	20	20	20	20
e-start	•	•	-	-
Strato-charged engine	-	-	•	•

- Non compliant ● Compliant - Non compliant

Multi trimmers


Lightweight multi tool trimmers for landscape professionals. You can select the engine units and attachments according to the purpose of use.



Pipe length: 750mm PHT750

Displacement **21.7**cm³ Power 0.7kW(0.9Hp) Dry weight 3.1kg





Pipe length: 1200mm PHT1200 Displacement 21.7cm³

Power 0.7kW(0.9Hp)
Dry weight 3.2kg









Long reach trimmers

Model		PHT750	PHT750 PHT1200			
Engine model			G20LS			
Displacement	cm³		21.7			
Power	kW(Hp)	0.7(0.9)				
Dry weight	kg	3.1 3.2 3.4				
Handle		Loop				
Carburetor		Diaphragm				
Fuel Tank	lit	0.5				
Overall length	mm	965	1415	1715		
Super e-start		• • •				

Recommended Attachments	PHT750	PHT1200	PHT1500
SHTZ-A	•	0	0
LHTZ-A	0	•	0
HHTZ-A	0	0	•
PSZ-A	-	-	•

■ Highly Recommended ○ Attachable - Incompatible

(A) Caution

PHT750 and PHT1200 have shorther pipe than normal trimmers. For your own safety, please do not attach trimmer/brushcutter cutting heads to these models.

Earth Augers

Superior-performance ZENOAH augers make your pole and fence installation jobs and tree planting jobs fast and easy.



Model		AGZ2600	AGZ4000	AGZ5010
Engine Model		GZ26S	GZ40N	GZ50N
Displacement	cm ³	25.4	40.1	50.6
Power	kW (Hp)	1.0 (1.3)	1.5 (2.0)	2.3 (3.1)
Torq	(N.m kgm)	1.2 (0.12)	2.0 (0.20)	2.8 (0.29)
Dry weight	kg	5.4	9.2	10.4
Caburetor		Diaphragm	Diaphragm	Diaphragm
Fuel tank capacit	y lit	0.68	0.73	1.0
Transmission		SPUR GEAR	Worm gears	Worm gears
Rated drill speed	rpm	155	155	210
Super e-start		•	•	•
Strato-charged e	ngine	•	•	•

900 800 700 600 500 400 300 200 100

No.	Product	Accessory code	Size	Model			
NO.	ouucc	Accessory code	3120	AGZ2600	AGZ4000	AGZ5010	
1	DRILL S20	Z3206-52700000	φ 20mm x L700mm	0	0	0	
2	DRILL S30	Z3206-52800000	φ 30mm x L700mm	0	0	0	
3	DRILL S40	Z3202-51102000	φ 40mm x L750mm	0	0	0	
4	DRILL S40L	Z3206-51100000	φ 40mm x L850mm	0	0	0	
5	DRILL S60	Z3206-52100000	φ 60mm x L800mm	0	0	0	
6	DRILL S80	Z3206-52600000	φ 80mm x L760mm	0	0	0	
7	DRILL S90	Z3206-52200000	φ 90mm x L800mm	0	0	0	
8	DRILL S120	Z3206-52900000	φ 120mm x L930mm		0	0	
9	DRILL S150	Z3206-52300000	φ 150mm x L800mm		0	0	
10	DRILL S200	Z3206-52400000	φ 200mm x L800mm		0	0	
11	DRILL S250	Z3206-52500000	φ 250mm x L800mm			0	
12	DRILL S300	Z3206-53300000	φ 300mm x L800mm			0	
13	JOINT 300	Z3204-53200000	Extension 300mm	0	0	0	

27

Dusters/Misters

Behind each duster/mister is a wide range of unique user friendly features, incorporating reliability and compact mobility to complete the job more quickly and easily.



Light weight and comfort in a high performance package.

MD431A (€ Displacement 41.5cm³ Power 1.5kW(2.0Hp) Dry Weight 10.2kg



Exciting power and performance with a 62 cc engine. (Optional mist kit available.)





Мс	odel	MD431A	MD431M	MD6210	MD7000M NEW!
Displacement	cm ³	41.5	41.5	62.0	62.0
Power	kW (Hp)	1.5 (2.0)	1.5 (2.0)	2.8 (3.8)	2.8 (3.8)
Dry weight*	kg	10.2	9.3	12.0	12.7
Caburetor		Diaphragm	Diaphragm	Circulation	Diaphragm
Fuel tank	lit	2.0	2.0	1.8	1.8
Tank capacity	lit	23	14	28	18
Discharge	Powder kg/min	6	-	7	-
	Granule kg/min	15	-	14	-
	Water kg/min	4	4	-	4
Decomp		-	-	-	•

^{*} Without tube

Power Sprayers

ZENOAH power sprayers are designed to improve speed and job efficiency in daily plant care work.

Model		NS3526S
Engine Model		G26LS
Displacement	cm ³	25.4
Power	kW (Hp)	0.8 (1.1)
Dry weight	kg	9.8
Carburetor		Diaphragm
Fuel tank	lit	0.6
Pump type		Plunger
Container capacity	lit	25
Discharge capability	lit/min	4.8
Max spray output	kg/cm²	35

High-pressure plunger pump. **NS3526S** Displacement 25.4cm³ Power 0.8kW(1.1Hp) Dry Weight 9.8kg



Chippers Shredders

The SR series chipper shredders are designed for volume reduction and recycling of pruned branches and other vegetable wastes from planting development and land reclamation activities. The standard "auto-feed control" maximizes the crushing efficiency of trees into chips that may be used for making dairy farm cushion, mulching material, culture medium, charcoal, compost pile, and many other products.

Discharge Duct Options

Lower





Watery Wood Use Dúct

Weight 1.330 Dimension (L × W × H) m 3.1 x 1.1 x 1.9 Water-cooled diesel Engine Engine type Yammar 3TNV88 kW (Hp 18.4 (25.0) Engine output Chipper blade Shredder knife 12 Limb dia. (max.) 200 Crushing vol. (max.) 15-5 Rubber crawler

Lowest Duct

NEW!

SR3100

Bamboo

Crushable

Flail Mowers

Flail mowers in the ZHM series are crawler mowers for high-stability work in riverbanks, parks, or open land. The combination of the high-power engine and the single-lever operated HST drive system makes work easy and even pleasant.



Step-less speed control always allows the optimum speed for specific work conditions. To maximize efficiency, the reverse control turns the tine direction at the end of a run to gather grass on the same side as the run just finished

AH2050R Weight 320kg

I.	Model	ZHM1550RR NEW!	ZHM1550 NEW!
Cut width	mm	1,525	1,525
Cut height	mm	0 - 300	0 - 300
Knife	pcs	108	108
Dimension	(L × W × H) m	3.0 x 1.7 x 1.4	3.0 x 1.7 x 1.4
Weight	kg	1,670	1,600
Engine		Water-cooled diesel	Water-cooled diesel
Output	kW (Hp)	27.5 (37.4)	27.5 (37.4)
Travel	speed	Forward: 7, Reverse: 5	Forward: 7, Reverse: 5

^{*} This product may not be sold in some areas.

Powerful and easy to operate for quickly mowing large areas.

ZHM1550 Power output 27.5kW (37.4Hp)

> Gathering Gathered to a side by AH2020R (for rolling)

* Pictured here mounted to the base tractor.

ZHM1550 Collecting width 2000 Collecting direction Left and Right Coil type double tine 36 (12pcs/ line x 3 lines) Tilt(left/right) 10/48 1.1 x 2.2 x 1.1 Dimension (L x W x H) m

30

Accessories

ZENOAH GENUINE PROTECTIVE CLOTHING & PROTECTIVE ITEMS

Forestry jacket, in 4-way stretch material, which is more tear resistant than our former forestry jacket giving great comfort, superb fit and excellent ventilation. The jacket has several practical pockets with zips, a draw cord around the waist and collar with ribbed lining. Reinforced with Aramid fibre in exposed places.

Forestry Jacket Pro

Size		XS/42	S/46	M/50	L/54
Part No.		580400842	580400846	580400850	580400854
Chest	cm	84-88	92-96	100-104	108-112
Body height	cm	170-176	170-176	176-182	182-188

Size shown above is only a quide.





The saw protection consists of a lining with long fibres. If the saw chain cuts through the outer fabric, the fibres get tangled up in the chain.



Ventilation zippers at the back of legs for all day comfort.

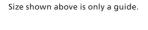


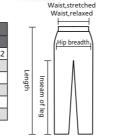
The EuroTest label means that randomly selected garments are tested by competent, independent third party expert that has reviewed that the CEmark on the product is fully justified.

4-way stretch material as the forestry jacket. Reinforced in the lower front of the trousers with Cordura®, and at the knees with Aramid for extra protection against wear. The rear of the trousers has ventilation zippers and back pockets with mesh material that gives good ventilation. The trousers use a lighter saw protection material and have a cut that makes them extremely comfortable. Wide elasticated waist and extended back. Zipped pockets front and back. Conforms to EN 381. Class 1, 20m/s

These protective trousers are made in the same tear resistant

Size		XS/46	S/48	M/50	M-W/51	L/52
Туре		Regular	Regular	Regular	Wide	Regular
Part No.		580400746	580400748	580400750	580400751	580400752
Waist, stretched	cm	80	84	88	92	92
Waist, relaxed	cm	88	92	96	100	100
Hip breadth	cm	96	100	106	110	110
Inseam of leg	cm	74	77	79	79	81
Length	cm	106	109	111	111	113







Complete with Zenoah Pro-visor with only 20% light reduction sun peak, earmuffs and neck protector. Lining and earmuffs adjust vertically and laterally. Conforms to EN397 (Helmet)andEN342-3 (Earmuffs)

Forestry Helmet Pro

580463201



2 points strapped quick-release type protective pad

Size		М	L	LL	
Part No.		369992274-M	369992274-L	369992274-LL	
Waist	cm	115			
Length	cm	80	85	90	
Weight	g	740	780	920	

Antivibration Gloves

369992262



FD Class 2-Stroke Engine Oil

Higher Lubricity & Detergency, Engine Friendly, High performance even in the severe environment





(20pcs/carton)

(6pcs/carton)

Fuel Mixing & Measuring Tank

Useful for mixing gasoline and engine oil 3.5L Tank

369991970A

Nozzle 369992056



Perfect to use when performing light trimmer work. Extra wide headband for secure and comfortable fit and less pressure on head. Conforms to EN166(Visor) and EN352-1(Earmuffs)

Earmuffs with perspex visor

580463301



Extra wide Suspenders with adjustable length. with strong

580463501



M 369992088 L 369992089 LL 369992104



Genuine Chain Oil

Higher viscosity, Well adherent to chain,

Z2-1L Normal Chain Oil (20pcs/carton)



Higher viscosity, Well adherent to chain, Minimizes oil spreading

Z2-4L Normal Chain Oil (6pcs/carton)



Canola based, High degradable in the soil

VZ1-4L Vegetable Origin Chain Oil (6pcs/carton)



